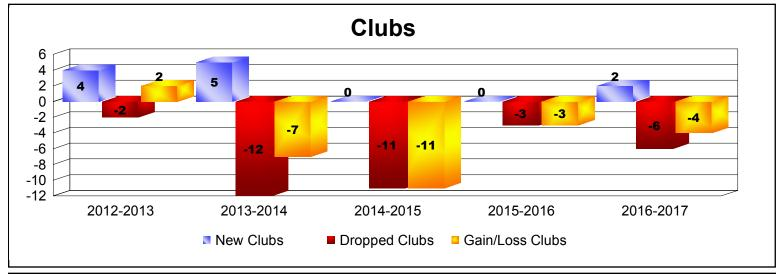
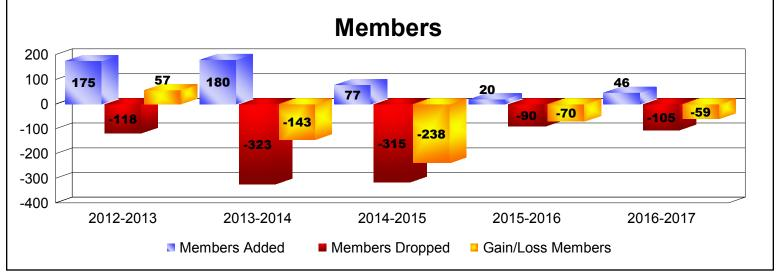
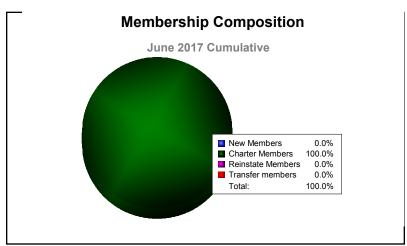

Disbanded DistrictsAs of June 2017 Cumulative

Year	New Clubs	Dropped Clubs	Gain/ Loss Clubs	New Members	Charter Members	Reinstate Members	Transfer Members	Total Member Added	Total Members Dropped	Gain/ Loss Members
2012-2013	4	-2	2	69	106	0	0	175	-118	57
2013-2014	5	-12	-7	46	130	4	0	180	-323	-143
2014-2015	0	-11	-11	41	18	18	0	77	-315	-238
2015-2016	0	-3	-3	0	8	12	0	20	-90	-70
2016-2017	2	-6	-4	0	46	0	0	46	-105	-59
Average	2	-7	-5	31	62	7	0	100	-190	-91









MBR0065 Page 1 of 1 7/21/2017 12:50:23PM